Palm Beach County Division of

EMERGENCY MANAGEMENT



Together, Emergencies Are Managed



- Municipal EM Representatives
- Two (2) reps/municipality
- Bi-monthly meetings @ PBC EOC
- Collaborative meetings where we discuss operational and procedural issues





- Best practices
- Training
- Exercises
- Funding opportunities







League of Cities Representative will be in service during an activation of the Palm Beach County EOC and will assist municipalities.









- Municipal EM Reps
- 2 per city

County Warning Point

- via e-mail
- text msg

Conf bridge

• dial-in number





Notification

 Municipal EM Reps notify all municipal participants

Speakerphone

use mute not HOLD

Agenda

Discussion by exception



MUNICIPAL STATUS



Municipal Status

Incident: Training

Municipal Office and EOC Status

Print PDF



Haverhill No Highland Beach No Hypoluxo No Juno Beach No	Normal Normal Normal Problem	Normal Normal Normal Normal	Normal Normal Normal	Normal Normal Normal	Normal Normal	Normal Normal Normal	Normal Normal Normal	Normal Normal Normal	
Hypoluxo No Juno Beach No	Normal Normal	Normal Normal	Normal	Normal	Normal				
Juno Beach No	Normal	Normal				Normal	Normal	Normal	
			Normal	Normal					
lumitan Man	Problem	Normal			Normal	Normal	Normal	Normal	Ê
Jupiter Yes		Homai	Normal	Normal	Problem	Normal	Normal	Normal	Ê
Jupiter Inlet Colony No	Normal	Normal	Normal	Normal	Normal	Normal	Normal	Normal	Ê
Lake Clarke Shores No	Normal	Normal	Normal	Normal	Normal	Normal	Normal	Normal	â
Lake Park Yes	Problem	Normal	Normal	Normal	Problem	Normal	Normal	Problem	
Lake Worth No	Normal	Normal	Normal	Normal	Normal	Normal	Normal	Normal	Ê
Lantana Yes	Problem	Normal	Normal	Problem	Problem	Problem	Normal	Normal	
Loxahatchee Groves No	Normal	Normal	Normal	Normal	Normal	Normal	Normal	Normal	
Manalapan No	Normal	Normal	Normal	Normal	Normal	Normal	Normal	Normal	
Mangonia Park No	Normal	Normal	Normal	Normal	Problem	Normal	Normal	Normal	
North Palm Beach No	Normal	Normal	Normal	Normal	Normal	Normal	Normal	Normal	
Ocean Ridge No	Normal	Normal	Normal	Normal	Normal	Normal	Normal	Normal	



DAMAGE ASSESSMENT



Damage Assessment Countywide Totals

Incident: PBC HURREX 2016

GIS Maps IDART-BDART Print PDF
View PDA Definitions



Municipality Name	# Destroyed	# Major Damage	# Minor Damage	# Affected	Dollar Loss	Category A (Debris Removal)	Category B (Emergency Protective Measures)	Category C (Roads and Bridges)	Category D (Water Control Facilities)	Category E (Public Buildings and Equip.)	Category F (Public Utilities)	Category G (Parks and Rec. Facilities)	Details	Last Updated
*Unincorporated PBC	18	953	9697	75	\$309,354,161	\$40,000,000	\$0	\$100,000	\$0	\$20,000,000	\$0	\$23,500,000		05/18/2016 12:01:22
Atlantis	0	0	0	0	\$0	\$0	\$0	\$0	\$0	\$ 0	\$0	\$0		04/29/2016 10:45:51
Belle Glade	0	22	0	22	\$1,145,910	\$0	\$0	\$0	\$0	\$ 0	\$0	\$0		05/18/2016 10:04:29
Boca Raton	0	0	0	0	\$0	\$0	\$0	\$0	\$0	\$ 0	\$0	\$0		04/29/2016 10:45:51
Boynton Beach	0	0	0	0	\$0	\$0	\$0	\$0	\$0	\$ 0	\$0	\$0		04/29/2016 10:45:51
Briny Breezes	0	0	0	0	\$0	\$0	\$0	\$0	\$0	\$ 0	\$0	\$0		04/29/2016 10:45:51
Cloud Lake	0	0	0	0	\$0	\$0	\$0	\$0	\$0	\$ 0	\$0	\$0		04/29/2016 10:45:51
Delray Beach	0	0	0	0	\$0	\$0	\$0	\$0	\$0	\$ 0	\$0	\$0		04/29/2016 10:45:51
Glen Ridge	0	0	0	0	\$0	\$0	\$0	\$0	\$0	\$ 0	\$0	\$0		04/29/2016 10:45:51
Golf	0	0	0	0	\$0	\$0	\$0	\$0	\$0	\$ 0	\$0	\$0		04/29/2016 10:45:51
Greenacres	0	0	0	0	\$0	\$0	\$0	\$0	\$0	\$ 0	\$0	\$0		04/29/2016 10:45:51
Gulf Stream	0	0	0	0	\$0	\$0	\$0	\$0	\$0	\$ 0	\$0	\$0		04/29/2016 10:45:51
Haverhill	0	0	0	0	\$0	\$0	\$0	\$0	\$0	\$ 0	\$0	\$0		04/29/2016 10:45:51
Highland Beach	0	0	0	0	\$0	\$0	\$0	\$0	\$0	\$ 0	\$0	\$0		04/29/2016 10:45:51
Hypoluxo	0	0	0	0	\$0	\$0	\$0	\$0	\$0	\$0	\$0	\$0		04/29/2016

DECLARATION PROCESS

LOCAL EMERGENCY MANAGERS RESPOND

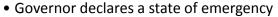
• If local resources are exhausted:

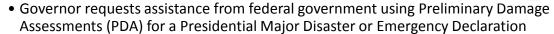
- County officials can declare a local state of emergency
- County officials can request assistance from the State



STATE RESOURCES DEPLOYED

• If state resources are exhausted:





FEDERAL RESOURCES
DEPLOYED

• President issues a Major Disaster or an Emergency Declaration







/ 1 Mayor

Municipality

7

County Administrator

County EOC

3

Governor

• State EOC

1

President

• Federal

reuer

Division of Emergency Management

SO HOW CAN YOU HELP?







Meet with your EM team:

- Don't wait for a disaster to know your role
- Visit your Emergency Operations Center (EOC)
- Learn of hazards that threaten your jurisdiction
- Learn what is being done to mitigate hazards
- Understand the limitations of your disaster program





Understand your response processes:

- ✓ Know key stakeholders and their roles;
- ✓ Know who's in charge;
- ✓ Know response priorities;
- ✓ Understand local State of Emergency;
- ✓ Understand the possibility of financial liability

Division of Emergency Management



Disasters Don't Plan Ahead. YOU CAN.

- Make planning for disasters a priority for all levels of your organization
- Encourage your entire organization to coordinate and collaborate with your EM program
- Encourage your constituents to be prepared at every opportunity
- Encourage your businesses to be prepared Division of Emergency





Reinforce EM officials actions:

- Assist with declarations → ensure the damage assessment process is completed
- Consistent messages:
 - Reinforce protective actions;
 - Reinforce public information.
- Collaborate with County EOC.



Set the tone for your community

 Help constituents understand that recovery can be a draining process that takes time....





Set the tone for your community

Take some training

- IS-908: Emergency Management for Senior Officials
 - (1 hour)
- IS-100: Introduction to ICS
 - (3 hours)
- IS-700: NIMS An Introduction
 - (3 hours)

https://training.fema.gov/is/



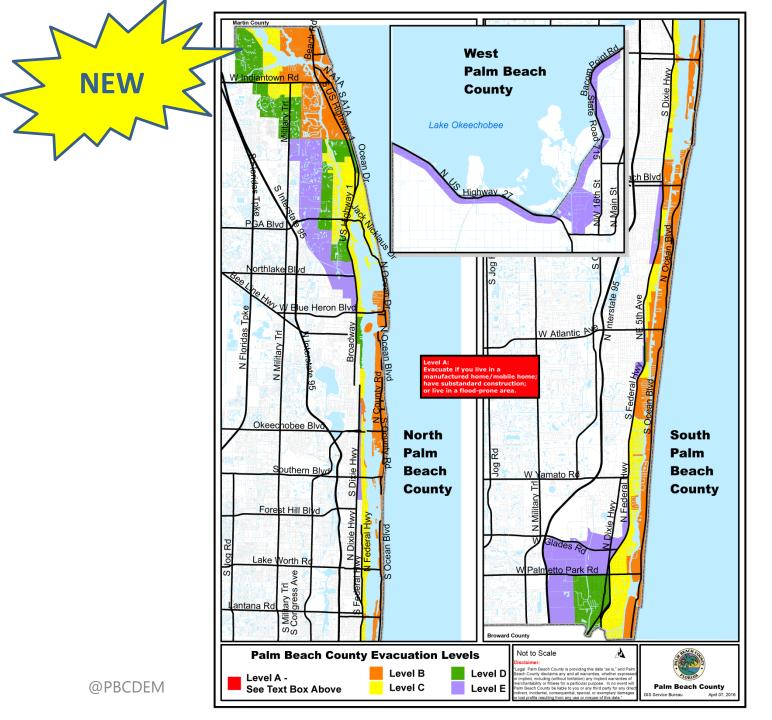


- Have a family preparedness plan
- Work to ensure that your community has an effective preparedness plan
- www.readypbc.com

@PBCDEM



Facebook /PBCDEM





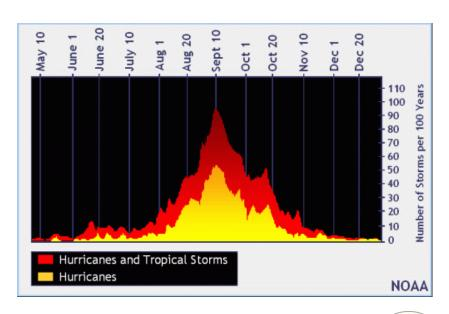
2018 HURRICANE FORECAST

	Avg.	2013 actual	2014 actual	2015 actual	2016 actual	2017 forecast	2017 actual	2018 forecast
Named	10-11	13	8	11	15	13	17	13 12
Hurricanes	6	2	6	4	7	6	10	6 5
Intense (≥ 3)	2	0	2	2	4	2	6	21





- Mid-September
- Hurricane season is a 6month marathon; not a short sprint in early June!
- Stay vigilant
- Stay prepared
- Stay informed











Bill Johnson, RN - Director

Palm Beach County
Division of Emergency Management
Public Safety Department

Email: wpjohnson@pbcgov.org

Phone: 561-712-6321